

SOI

Statement of Interest System

User Guide for School District Users For Year 2015

Massachusetts School Building Authority
System User Guide

MSBA © January 2015

Table of Contents

1: Introduction	3
Disclaimer	3
Submitting Statements of Interest for Each School	4
Finalizing your Submission	5
Getting Help	5
Images in this User Guide	5
2: Getting Started	6
Getting Access to the System	6
New Statement of Interest or Pre-Populating	14
Logging On	15
System Entry	17
Navigating the System Hierarchy	18
3: Creating a New Statement of Interest	19
Beginning a New Statement of Interest	20
Entering and Saving Data	21
General Description	23
Priorities	25
Vote	27
Submit SOI	28
Printing your SOI	30
4: Other Required Information	31
Signatories	31
Closed Schools	31
5: Pre-Populating a New SOI with Previously Submitted Data	35

1: Introduction

This User Guide is intended to assist cities, towns, and regional school districts with filing a Statement of Interest with the Massachusetts School Building Authority (MSBA). The Statement of Interest (SOI) is the first step in the MSBA's application process for its grant program for school construction, renovation, and repair projects. All communities are welcome to submit an SOI which identifies the perceived deficiencies in their school facilities to the MSBA. All SOIs must be transmitted to the MSBA using the online Statement of Interest system.

A Statement of Interest must be submitted to the MSBA in order to participate in the MSBA's application process pursuant to M.G.L. c. 70B, the MSBA's regulations (963 CMR 2.00 et seq.), and policies. Any city, town, or regional school district that has not submitted a Statement of Interest to the MSBA for a particular year will not be eligible to participate in the application process for the MSBA's grant program for that year.

The process of completing a Statement of Interest should not be arduous. However, since it might take some time for districts to compile the material requested and to secure the signatures and vote certifications required, the MSBA suggests that sufficient time be allocated for the proper and thorough completion of the SOI.

The MSBA expects that a Statement of Interest can be completed at no cost to the city, town, or regional school district. The MSBA is interested in hearing from local districts themselves about potential problems that may exist in a local school facility. Communities should not seek professional assistance to complete an SOI. The MSBA will NOT reimburse for any expenses that may be incurred in connection with the completion of an SOI.

Disclaimer

Information gathered through the Statement of Interest system is not an application for funding. Submission of this information in no way commits the MSBA to accept an application, approve an application, provide a grant or any other type of funding, or places any other obligation or requirement upon the MSBA.

Only authorized users should have access to this system. All users must ensure the security of their user ID and password and should not share their user ID and/or password with others. All data entered using an MSBA-authorized user ID will be the responsibility of the user to whom the user ID was originally assigned. Unauthorized access to the MSBA Statement of Interest system may result in processing delays.

The MSBA reserves the right to modify this Statement of Interest User Guide and the Statement of Interest system, in part or in its entirety, and to request and obtain additional, follow-up information from the city, town, or regional school district.



Submitting Statements of Interest for Each School

Districts should submit one Statement of Interest for each school they believe requires a project. However, an SOI should only be filed for a facility where the district has the ability to fund a project in the next two years. The SOI requires the city, town, or regional school district to: (1) identify the priority category(s) (set forth below) for which it is expressing interest, (2) provide a brief description of the facility deficiencies that the district believes it has and how those deficiencies align with the eight statutory priorities, and (3) provide any readily-available supporting documentation.

Pursuant to M.G.L. c. 70B, § 8, the MSBA shall consider applications for school construction, renovation, and repair projects in accordance with the priorities listed below. A district may check off as many categories as apply to that particular school facility.

1. Replacement or renovation of a building which is structurally unsound or otherwise in a condition seriously jeopardizing the health and safety of school children, where no alternative exists, as determined in the judgment of the Authority. The MSBA must receive a hard copy of the engineering or other report detailing the nature and severity of the problem and a written professional opinion of how imminent the system failure is likely to manifest itself. **The report must be from an independent source that is not under the control of the school district or the city or town stating that the facility is structurally unsound or jeopardizes the health and safety of the students.** The district also must submit photographs of the problematic building area or system to the MSBA.
2. Elimination of existing severe overcrowding, as determined in the judgment of the Authority;
3. Prevention of the loss of accreditation, as determined in the judgment of the Authority;
4. Prevention of severe overcrowding expected to result from increased enrollments, which must be substantiated, as determined in the judgment of the Authority;
5. Replacement, renovation or modernization of school facility systems, such as roofs, windows, boilers, heating and ventilation systems, to increase energy conservation and decrease energy related costs in a school facility, as determined in the judgment of the Authority;
6. Short term enrollment growth, as determined in the judgment of the Authority;
7. Replacement of or addition to obsolete buildings in order to provide a full range of programs consistent with state and approved local requirements, as determined in the judgment of the Authority;
8. Transition from court-ordered and approved racial balance school districts to walk-to, so-called, or other school districts, as determined in the judgment of the Authority.

Finalizing your Submission

In addition to the electronic submission, the district must mail the following documents to the MSBA in order for an SOI to be considered complete:

- a hard copy of the Statement of Interest including the two signed certification pages with original signatures
- the certified vote of the applicable governing body (e.g., City Council, Board of Aldermen, Board of Selectmen)*
- a copy of the minutes of the School Committee meeting (which must include the text of the vote) at which the Committee voted to authorize the submission of the Statement of Interest, signed by the Chair of the School Committee
- the Closed Schools report available on the Closed Schools tab that is accessible when you click on your district's name along with the certification page with original signatories
- for districts that have selected Priority #1(Replacement or renovation of a building which is structurally unsound or otherwise in a condition seriously jeopardizing the health and safety of the school children, where no alternative exists), a hard copy of the engineering or other report detailing the nature and severity of the problem and a written professional opinion of how imminent the system failure is likely to manifest itself, as well as photographs of the problematic building area or system
- for districts that have selected Priority #3 (prevention of a loss of accreditation), the full accreditation report(s) and any supporting correspondence between the district and the accrediting entity

*not applicable for Regional School Districts

Please note that the required votes must be in the Form of Vote set forth under the "Vote" tab in the Statement of Interest system, with specific reference to the school and priorities for which the SOI is being authorized. Please do NOT submit applications, design documents, plans, schematics, or drawings with the SOI.

Getting Help

Please direct any questions that you might have about the Statement of Interest process or system to Diane Sullivan at the MSBA. She can be reached by calling 617.720.4466 or via email at Diane.Sullivan@MassSchoolBuildings.org.

Images in this User Guide

The images in this User Guide were created by visiting the MSBA website using the Chrome web browser. There may be some slight visual differences for users of Internet Explorer, Firefox, or other browsers.

2: Getting Started

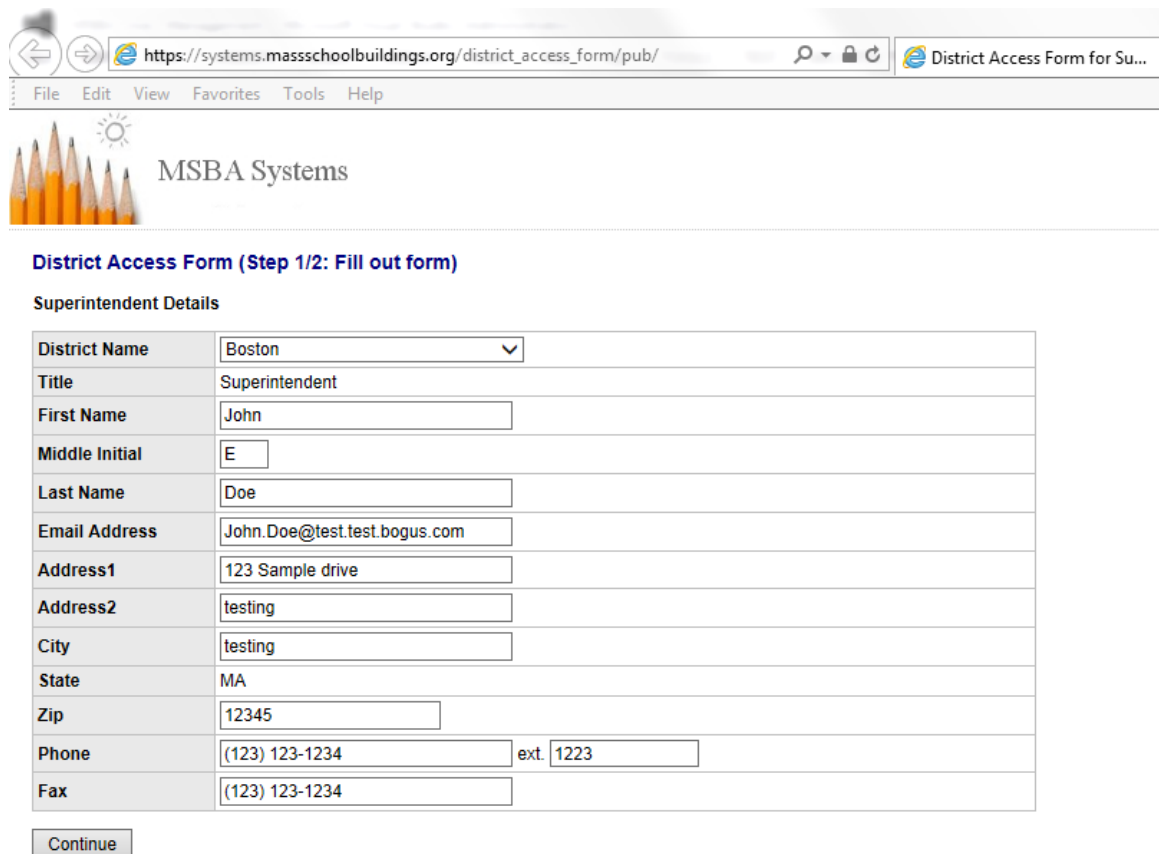
District users should follow the procedures in this section to gain access to the Statement of Interest system.

Getting Access to the System

We have introduced a new online system to streamline the district access user request workflow for the Statement of Interest System. The MSBA District User Management System will allow the Superintendent to provide access to and manage access for other district users in the Statement of Interest System. We will no longer accept the paper request forms for district access. Instead, the Superintendent should request access to MSBA District User Management System by filling out the District Access Form which list located on the MSBA website, or accessed directly though this link: https://systems.massschoolbuildings.org/District_Access_Form/pub/.

STEP ONE:

Sample form shown. Enter your information and click the “Continue” button when you are finished providing the information required.



https://systems.massschoolbuildings.org/district_access_form/pub/

File Edit View Favorites Tools Help

MSBA Systems

District Access Form (Step 1/2: Fill out form)

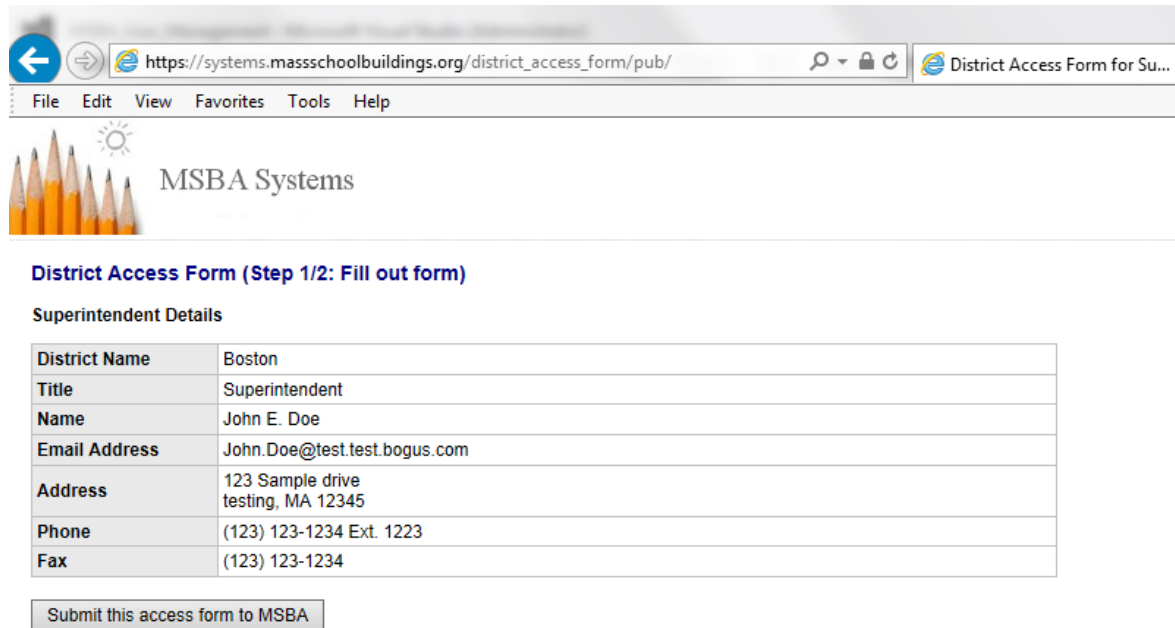
Superintendent Details

District Name	Boston
Title	Superintendent
First Name	John
Middle Initial	E
Last Name	Doe
Email Address	John.Doe@test.test.bogus.com
Address1	123 Sample drive
Address2	testing
City	testing
State	MA
Zip	12345
Phone	(123) 123-1234 ext. 1223
Fax	(123) 123-1234

Continue

STEP TWO:

Sample form shown. Verify the information you provided and then click the “Submit this access form to MSBA” button.



The screenshot shows a web browser window with the address bar displaying https://systems.massschoolbuildings.org/district_access_form/pub/. The browser's menu bar includes File, Edit, View, Favorites, Tools, and Help. The page header features the MSBA Systems logo, which consists of a row of yellow pencils and a sun icon, followed by the text "MSBA Systems".

District Access Form (Step 1/2: Fill out form)

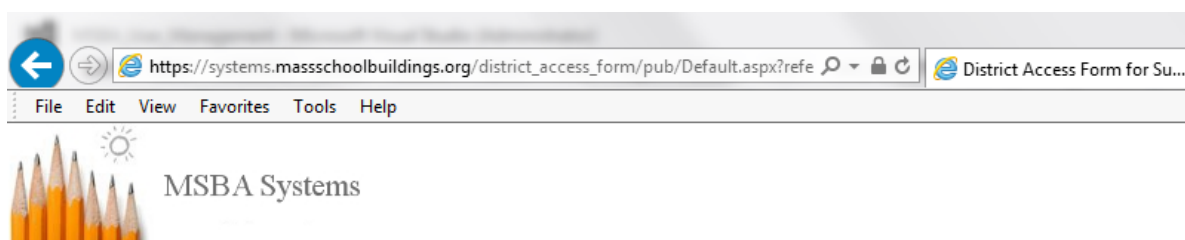
Superintendent Details

District Name	Boston
Title	Superintendent
Name	John E. Doe
Email Address	John.Doe@test.test.bogus.com
Address	123 Sample drive testing, MA 12345
Phone	(123) 123-1234 Ext. 1223
Fax	(123) 123-1234

STEP THREE:

Sample form shown. Select the "Download this form" button and then print and sign the document. Email or fax the document to:

Fax: 617-720-5260 or 617-720-8460. Email: Diane.Sullivan@MassSchoolBuildings.org

**District Access Form (Step 2/2: Sign and return)****Superintendent Details**

District Name	Boston
Title	Superintendent
Name	John E. Doe
Email Address	John.Doe@test.test.bogus.com
Address	123 Sample drive testing testing, MA 12345
Phone	(123) 123-1234 Ext. 1223
Fax	(123) 123-1234

District Authorization

I, John E. Doe, the Superintendent of Schools for the Town/City/Regional School District of Boston (the "District") hereby request access to the MSBA District User Management System.

I, on behalf of the District, hereby acknowledge and understand that, as part of being given access to the MSBA District User Management System, I may authorize other employees and agents of the District to access the MSBA's Statement of Interest System, as I deem necessary and appropriate. I acknowledge and understand that, as part of this authorization, I may request that either read access or write access be given to said employees and agents as I deem necessary and appropriate.

I, on behalf of the District, further acknowledge and understand that the District shall be responsible for the security of any access codes, login ID's and passwords provided to the District and that may be further provided to employees and agents of the District. The District shall also be responsible for the security of any data and the disclosure of any data that may be accessed by the use of said access codes, login ID's and passwords. I, on behalf of the District, will take appropriate steps to ensure the security of any access codes, login ID's and passwords in the possession of the District, its employees and agents and to prevent unauthorized access to, and the unauthorized disclosure of, data in the MSBA District User Management System or Statement of Interest System.

Signature: _____ Date: _____

Print Name: _____

Please fax the completed form or email a PDF of the completed form to Diane Sullivan at the MSBA.

Fax: 617-720-5260 or 617-720-8460. Email: Diane.Sullivan@MassSchoolBuildings.org

If approved by the MSBA, you will receive an email notifying you that your request has been accepted and that you have been assigned a user name with a temporary password. Please login to the MSBA District User Management System and proceed to the page where you can add users or remove them and apply permissions to your district.

Reference number: **MSBA001**

You can come back to this page any time with the URL

https://systems.massschoolbuildings.org/district_access_form/pub/Default.aspx?referencenumber=MSBA001&ProvidedEmail=John.Doe@test.test.bogus.com

[Download this form](#)

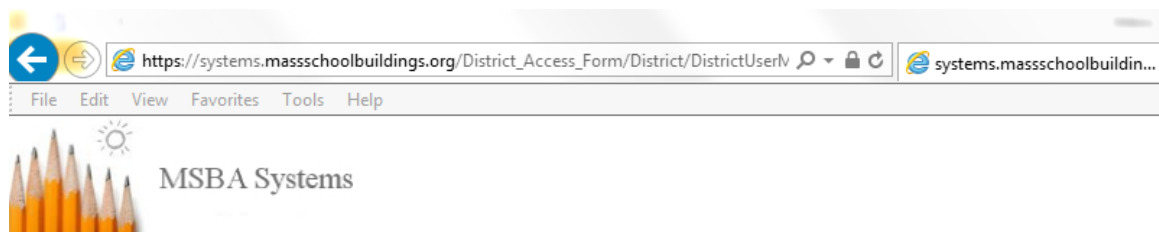
STEP FOUR:

Approval will be granted upon MSBA's receipt of the signed document, which comes in the form of an email to the Superintendent containing a link to the **District User Management System**. Once in the management system, the Superintendent will create his/her own user account in addition to other local user accounts.

Please make sure that your mail system does not block or filter out the MSBA system generated mail messages as spam. Please record your reference number.

STEP FIVE:

Sample screenshot shown. The Superintendent logs in with their user name and password and their dashboard appears. Superintendents have the ability to create new users and submit their requests to the MSBA for approval.

**District User Access Management**

Here you can add, edit or delete users for your respective district. Also, you can assign permissions for each user.

[Create New User](#)

Requests Type : ☒ Unsubmitted ☐ Waiting for Approval ☐ Approved ☐ All Users

<input type="checkbox"/>	First Name	M.	Last Name	User Name	Role	Is SOI Contact?	Created Date		
<input type="checkbox"/>	John	E	Doe		District Write	<input checked="" type="checkbox"/>	1/8/2015	View	Edit
<input type="checkbox"/>	Brian		Chambers	BChambers		<input type="checkbox"/>	2/22/2013	View	Edit

STEP SIX:

Sample screenshot shown. The Superintendent creates a local user by completing the information requested and clicking the “Submit for MSBA approval” button.

Create New User

Title: Acting Town Administrator

First Name *: John

Middle Name: E

Last Name *: Doe

Email *: John.Doe@test.com

Address1*: testing drive

Address2: test

City*: testing

State: MA

Zip*: 12345

Phone*: (123) 123-1233 ext. 123

Fax: (123) 123-1234

Primary SOI Contact ? ☒

Role :*: District Write

Schools to be given access to :*

- ☐ All Schools
- ☒ Boston Teachers Union School
- ☒ Dorchester Academy
- ☐ Edison K-8
- ☐ Higginson/Lewis K-8
- ☐ King K-8
- ☐ Lyon Upper 9-12

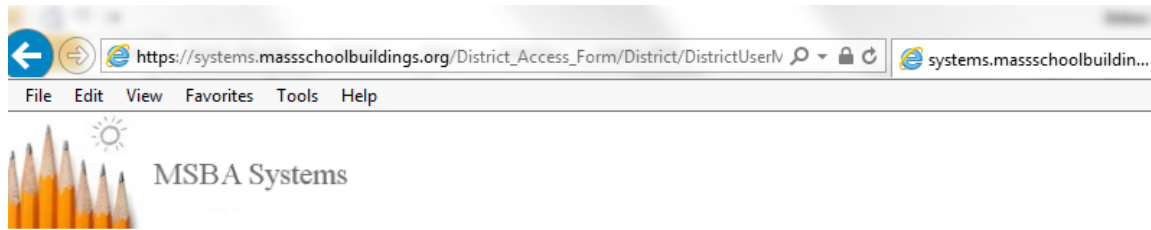
Submit for MSBA Approval Save Cancel

Saving a request is not submitting. It only saves so you can review it later for submission.

The “schools to be given access to” section does not limit the district from filing additional SOIs beyond what is selected in this section, nor does it limit the user from accessing additional SOIs beyond what is indicated in this section.

STEP SEVEN:

Sample screenshot shown. Superintendents can check on the status of their request in the dashboard area by checking “Waiting for Approval” or simply by looking at all statuses by clicking “All Users.”

**District User Access Management**

Here you can add, edit or delete users for your respective district. Also, you can assign permissions for each user.

[Create New User](#)

Requests Type : ☐ Unsubmitted ☐ Waiting for Approval ☐ Approved ☒ All Users

UnSubmitted Requests

Submit Selected for MSBA Approval

<input type="checkbox"/>	First Name	M.	Last Name	User Name	Role	Is SOI Contact?	Created Date		
<input type="checkbox"/>	John	E	Doe		District Write	<input checked="" type="checkbox"/>	1/8/2015	View	Edit
<input type="checkbox"/>	Brian		Chambers	BChambers		<input type="checkbox"/>	2/22/2013	View	Edit

Submitted Requests

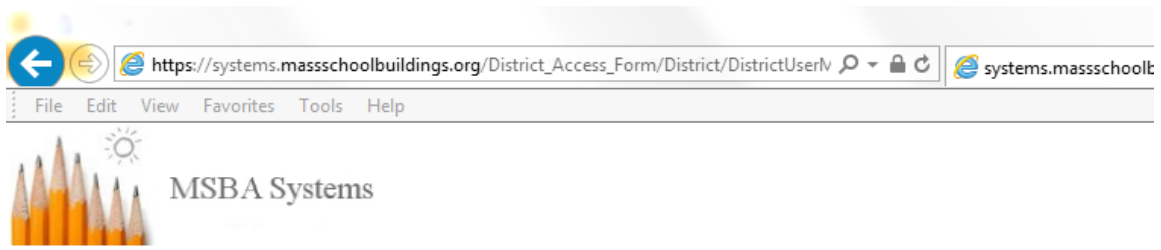
No users present for the current selection.

Approved Requests

First Name	M.	Last Name	User Name	Role	Is SOI Contact?	Approved Date	
Test district	E	Test	test	District Write	<input type="checkbox"/>	1/8/2015	View
Mae	D	Mallory	MMallory	District Write	<input type="checkbox"/>	1/8/2015	View

STEP EIGHT:

Sample screenshot shown. Once the MSBA approves a request, an email goes out to the individual user with their credentials to log into the Statement of Interest System.

**District User Access Management**

Here you can add, edit or delete users for your respective district. Also, you can assign permissions for each user.

[Create New User](#)

Requests Type : ☐ Unsubmitted ☐ Waiting for Approval ☒ Approved ☐ All Users

First Name	M.	Last Name	User Name	Role	Is SOI Contact?	Approved Date	
Test district	E	Test	test	District Write	<input type="checkbox"/>	1/8/2015	View
Mae	D	Mallory	MMallory	District Write	<input type="checkbox"/>	1/8/2015	View

At any time the Superintendent can view a user's details by pressing the view link button.

View User Details

Title: Acting Town Administrator

First Name *: John

Middle Name: E

Last Name *: Doe

Email *: John.Doe@test.com

Address1 *: testing drive

Address2: test

City *: testing

State: MA

Zip *: 12345

Phone *: (123) 123-1233 ext. 123

Fax: (123) 123-1234

Primary SOI Contact ? ☒

Role :*: District Write

Schools to be given access to :*

- ☐ All Schools
- ☒ Boston Teachers Union School
- ☐ Dorchester Academy
- ☐ Edison K-8
- ☐ Higginson/Lewis K-8
- ☐ King K-8
- ☐ Lyon Upper 9-12

Massachusetts School Building Authority © January 2015

Version: Updated on Thursday January 8, 2015

New Statement of Interest or Pre-Populating

There are two options for the district to consider when beginning the SOI process.

Does the district wish to re-submit a copy of a previous SOI with some revisions?	You may want to pre-populate an SOI. This process will copy an SOI from a previous year so that you only have to edit the fields that you want to change. Please see the Pre-Populating section at the end of this guide.
Does the district wish to start a new SOI from scratch?	Most districts will be submitting a new Statement of Interest. Follow the instructions in the “Creating a New Statement of Interest” section of this guide.

[HOME : CAREERS : CALENDAR : FOR PRESS : CONTACT]

Massachusetts School Building Authority

Funding Affordable, Sustainable, and Efficient Schools in Partnership with Local Communities

- About Us ▸
- Building With Us ▸
- Policies, Forms & Guidelines ▸
- Our Programs & Initiatives ▸
- Your School ▸
- News & Events ▸

\$11.1 BILLION

in PAYMENTS MADE

More than \$11.1 billion paid to cities, towns, and regional school districts.

Our Mission: Partner with Massachusetts communities to support the design and construction of educationally-appropriate, flexible, sustainable, and cost-effective public school facilities.

MSBA APPLICATIONS

- :: Enrollment Projection
- :: Maintenance and Capital Planning
- :: OPM Report
- :: Pro-Pay Reimbursements
- :: 2015 Statements of Interest

YOUR STATEMENT OF INTEREST

Find us on Facebook

follow us on twitter

2015 Statement of Interest Submittal Period ✓

News & Events

- MSBA Board of Directors Meeting - Monday, December 22, 2014 at 10:00 AM [MORE](#)
- MSBA Takes Part in Stoneham Middle School Opening Ceremony [MORE](#)
- MSBA Helps Cut the Ribbon on Additions and Renovations at Greater New Bedford Regional Vocational Technical High School [MORE](#)
- November 19, 2014 Board Meeting Press Releases [MORE](#)
- MSBA Takes Part in Re-Dedication Ceremony for Galvin Middle School [READ ALL NEWS](#)

Your School

What MSBA-supported projects are underway in your district? Learn the latest news, as well as helpful information about every public school in Massachusetts, through our ["Your Schools"](#) online database.

[Learn more](#) ▶

Statements of Interest

The MSBA is pleased to announce that we will begin accepting Statements of Interest ("SOIs") for consideration in 2015 on Friday January 9, 2015.

Our GIS

Our [Geographic Information System \(GIS\)](#) is a comprehensive mapping tool used to view MSBA projects across the Commonwealth. Through this system, you can view individual district project information as well as projects by type (e.g., New Construction, Repair, Model School).

Vote Requirements

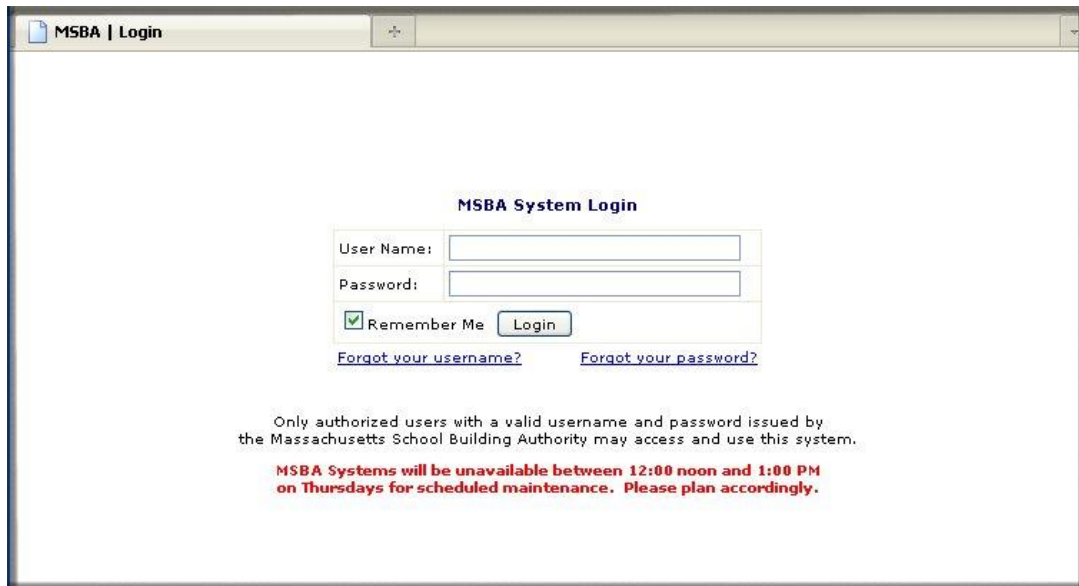
The MSBA has issued Vote Bulletins to inform cities, towns, and regional school districts of the requirements for warrant articles, motions, orders, and votes related to any potential projects that may be eligible for MSBA funding.

Logging On

To log on to the Statement of Interest system, begin by going to

<http://www.massschoolbuildings.org/>

This will bring you to a log-in screen. You can save the MSBA homepage as a favorite to avoid having to retype the address each time access to the system is required. Click on any of the MSBA Systems in the left-handed column.



MSBA System Login

User Name:

Password:

☒ Remember Me

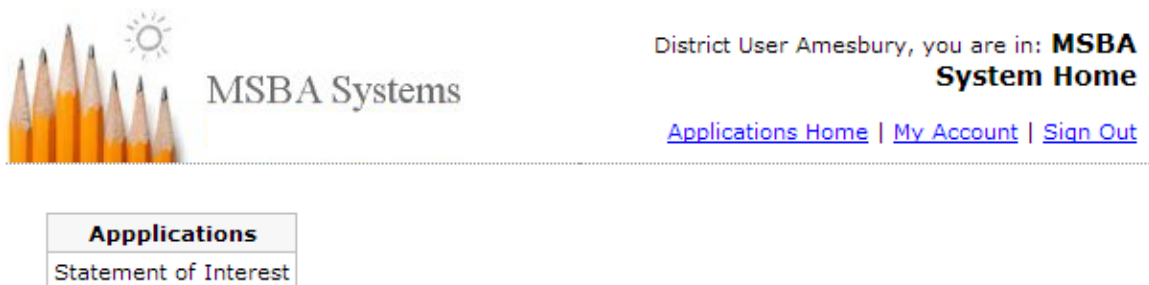
[Forgot your username?](#) [Forgot your password?](#)


Only authorized users with a valid username and password issued by the Massachusetts School Building Authority may access and use this system.

MSBA Systems will be unavailable between 12:00 noon and 1:00 PM on Thursdays for scheduled maintenance. Please plan accordingly.

If you forgot either your username or your password, you can click on the links on this page to have them emailed to you.

Once you have logged on, you will see the list of all the MSBA Systems you have access to on your left.



 **MSBA Systems**

District User Amesbury, you are in: **MSBA System Home**

[Applications Home](#) | [My Account](#) | [Sign Out](#)


Applications

Statement of Interest

Select **Statement of Interest** from the list on the left to begin.

System Entry

When you have chosen the Statement of Interest system you will arrive on the system's home page.



District User Amesbury, you are in: **Statement of Interest**

[Applications Home](#) | [My Account](#) | [Sign Out](#)

Home

- Region 03
 - Amesbury
 - Amesbury Elementary
 - 201000070005
 - 201100070005
 - 201200070005
 - Amesbury High
 - Amesbury Middle
 - Charles C Cashman El

Introduction

Welcome to the Massachusetts School Building Authority's (MSBA) online Statement of Interest System! The Statement of Interest is the first step in the MSBA's process for the new program for school construction and renovation grants. This online system is intended to streamline the Statement of Interest process.

All districts are welcome to transmit a Statement of Interest to the MSBA, identifying the perceived deficiencies in their school facilities. All Statements of Interest must be transmitted to the MSBA using the online Statement of Interest System. The User Guide, which explains how to use the SOI online system, and other helpful SOI information can be accessed by [clicking here](#), explains how to use this online system. Please direct any questions that you might have about the Statement of Interest process or system to Brian McLaughlin or Diane Sullivan at the MSBA. They can be reached by calling 617.720.4466 or via email at Brian.McLaughlin@MassSchoolBuildings.org and Diane.Sullivan@MassSchoolBuildings.org

Please note that a separate Statement of Interest must be transmitted for each existing school for which the city, town or regional school district may have an interest in applying to the MSBA for a grant. Any city, town, or regional school district that has not transmitted a Statement of Interest to the MSBA and received the MSBA's acceptance of that Statement of Interest for a particular year will not be eligible to participate in the process for the MSBA's grant program for that year. If a district transmits more than one Statement of Interest, then the district must identify its one priority Statement of Interest. Each district must prioritize one Statement of Interest from all of the Statements of Interest that the district has submitted or refreshed, including any SOIs that may be in the MSBA's capital pipeline. At no time shall a district have more than one prioritized SOI on file with the MSBA.

In addition to the electronic transmission, the district must mail the following documents to the MSBA:

- a hard copy of the Statement of Interest including the two signed certification pages with original signatures;
- the certified vote of the applicable governing body (e.g., City Council, Board of Aldermen, Board of Selectmen);*
- a copy of the minutes of the School Committee meeting (which must include the text of the vote) at which the Committee voted to authorize the submission of the Statement of Interest, signed by the Chair of the School Committee;
- the Closed Schools report available on the Closed Schools tab that is accessible when you click on your district's name; and
- other information as indicated within the Statement of Interest system or at the direction of the MSBA.

*not applicable for Regional School Districts

The SOI transmission will not be considered complete until the MSBA receives this information in a format acceptable to the MSBA.

The Statement of Interest is **NOT** an application for funding. Transmission of the Statement of Interest in no way commits the MSBA to accept an application, approve an application, provide a grant or any other type of funding, or places any other obligation or requirement upon the MSBA.

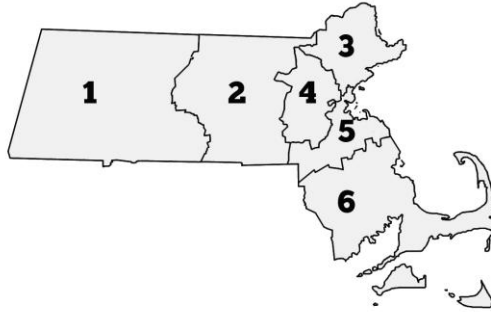
The MSBA expects that a Statement of Interest can be completed at no cost to the city, town or regional school district. The MSBA is interested in hearing from the district itself about potential problems that may exist in a local school facility. Communities should not seek professional assistance to complete a Statement of Interest. The MSBA will NOT reimburse for any expenses that may be incurred in connection with the completion of a Statement of Interest.

NOTE: Most of the fields in this application require data to be entered. Generally, users cannot exit a page and continue to another page without entering data into the required fields. Each page must be SAVED individually, after editing.

The MSBA reserves the right to modify the online Statement of Interest system and to request and obtain additional, follow-up information from the city, town or regional school district.

Thank you.

Select a region and a district from the left to continue. The planning regions used by the MSBA correspond to the following areas:



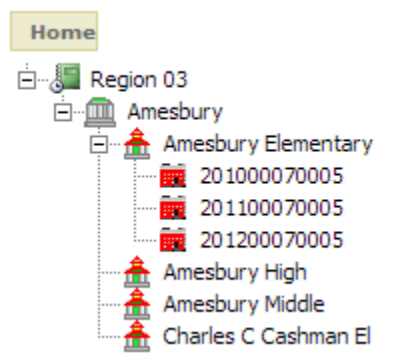
Once in the district you will notice two tabs. One of the tabs, “Closed Schools,” will need to be filled in before you submit any Statement of Interest. It is addressed in the “Other Required Information” section of this user guide.

The other tab, “SOI Summary,” contains a summary of the district’s SOI history, including the School Name, Year, and SOI Status for each of the district’s SOIs.

Navigating the System Hierarchy

On the left-hand side of the screen is a navigation hierarchy, which a user may use to move between regions, districts, schools, and Statements of Interest.

Region → District → School → SOI (represented by an MSBA ID number below)



Please note that this sample image does not reflect the actual district of Amesbury.

Region: The first level in the navigation hierarchy is the region level. The MSBA has assigned every district to a region based on geographic location. This is the highest level or Home level.

District: The second level in the navigation hierarchy is the district level. This level contains the district’s signatory information, pictured below, closed schools information, and its SOI summary.

School: The next level in the navigation hierarchy is the school level. To view the list of all schools in a district, select the “+” located to the left of the district name. To collapse the list, select the “-” to the left of the district name.

Statement of Interest: The final level in the navigation hierarchy is populated with the submission of a Statement of Interest.

To view a list of any previously-transmitted SOIs related to a school, select the “+” located to the left of the school name. To collapse the list, select the “-” to the left of the school name.

To view details from any previously-transmitted Statement of Interest, simply click on the Statement of Interest year in the navigation hierarchy; Statement of Interest details will be displayed.

3: Creating a New Statement of Interest

Only one Statement of Interest may be transmitted to the MSBA for each school and each Statement of Interest must describe the perceived deficiencies of only one school.

For example, if a school needs repairs to its roof, windows, and boiler, only one SOI should be submitted for that school describing the needs in all three areas. Also, Statements of Interest may only be submitted for existing schools.

The Statement of Interest application is final. Once transmitted, further edits are not permitted. Errors and omissions in a transmitted Statement of Interest should be reported to Diane Sullivan (Diane.Sullivan@MassSchoolBuildings.org)

Beginning a New Statement of Interest

Click on the School for which you would like to submit a Statement of Interest. Find the New SOI tab at the top of the page, and click there. This will start a new SOI, or, if you have already begun an SOI for this year but not submitted it yet, this will take you to the new SOI you are currently working on for that school.

When you first click the New SOI tab you will see the SOI Certification page.

School Details	New SOI
SOI Certification	
To be eligible to submit a Statement of Interest (SOI), a district must certify the following:	
<input type="checkbox"/>	The district hereby acknowledges and agrees that this SOI is NOT an application for funding and that submission of this SOI in no way commits the MSBA to accept an application, approve an application, provide a grant or any other type of funding, or places any other obligation on the MSBA.
<input type="checkbox"/>	The district hereby acknowledges that no district shall have any entitlement to funds from the MSBA, pursuant to M.G.L. c. 70B or the provisions of 963 CMR 2.00.
<input type="checkbox"/>	The district hereby acknowledges that the provisions of 963 CMR 2.00 shall apply to the district and all projects for which the district is seeking and/or receiving funds for any portion of a municipally-owned or regionally-owned school facility from the MSBA pursuant to M.G.L. c. 70B.
<input type="checkbox"/>	The district hereby acknowledges that this SOI is for one existing municipally-owned or regionally-owned public school facility in the district that is currently used or will be used to educate public PreK-12 students and that the facility for which the SOI is being submitted does not serve a solely early childhood or Pre-K student population.
<input type="checkbox"/>	After the district completes and submits this SOI electronically, the district must sign the required certifications and submit one signed original hard copy of the SOI to the MSBA, with all of the required documentation described under the "Vote" tab, on or before the deadline.
<input type="checkbox"/>	The district will schedule and hold a meeting at which the School Committee will vote, using the specific language contained in the "Vote" tab, to authorize the submission of this SOI. This is required for cities, towns, and regional school districts.
<input type="checkbox"/>	Prior to the submission of the hard copy of the SOI, the district will schedule and hold a meeting at which the City Council/Board of Aldermen or Board of Selectmen/equivalent governing body will vote, using the specific language contained in the "Vote" tab, to authorize the submission of this SOI. This is not required for regional school districts.
<input type="checkbox"/>	On or before the SOI deadline, the district will submit the minutes of the meeting at which the School Committee votes to authorize the Superintendent to submit this SOI. The District will use the MSBA's vote template and the vote will specifically reference the school and the priorities for which the SOI is being submitted. The minutes will be signed by the School Committee Chair. This is required for cities, towns, and regional school districts.
<input type="checkbox"/>	The district has arranged with the City/Town Clerk to certify the vote of the City Council/Board of Aldermen or Board of Selectmen/equivalent governing body to authorize the Superintendent to submit this SOI. The district will use the MSBA's vote template and submit the full text of this vote, which will specifically reference the school and the priorities for which the SOI is being submitted, to the MSBA on or before the SOI deadline. This is not required for regional school districts.
<input type="checkbox"/>	The district hereby acknowledges that this SOI submission will not be complete until the MSBA has received all of the required vote documentation and certification signatures in a format acceptable to the MSBA.
<input type="button" value="Save SOI Certification"/>	

The purpose of the Certification page is to ensure that district users fully understand the SOI process and are able to meet its requirements. In order to proceed from this page and continue with submission of an SOI, all boxes must be checked. By checking all boxes, you are certifying that all of the outlined conditions have been or will be met.

Once you have checked all of the boxes and pressed the “Save SOI Certification” button at the bottom of the page, the rest of the SOI will open up for editing.

Entering and Saving Data

You will be asked to enter data on every page of the Statement of Interest, and you will have to complete every field on a page in order to save your data.

Make sure that you press the “Save” button at the bottom of every page in order to save your changes. If you navigate away from the page before saving, your data will not be preserved and you will have to re-enter your answers to every question.

SOI Main

The first tab in the Statement of Interest is called “SOI Main.” Your answers to questions on this page will affect other pages in the SOI and possibly other SOIs submitted by your district, so please be thorough.

School Details		New SOI	
SOI Main		General Description	Priorities
Vote		Submit SOI	

District:	Sample District
School:	Sample District

Please check the priorities for which you are submitting this Statement of Interest.

Priorities

<input type="checkbox"/>	1. Replacement or renovation of a building which is structurally unsound or otherwise in a condition seriously jeopardizing the health and safety of school children, where no alternative exists.
<input type="checkbox"/>	2. Elimination of existing severe overcrowding.
<input type="checkbox"/>	3. Prevention of the loss of accreditation.
<input type="checkbox"/>	4. Prevention of severe overcrowding expected to result from increased enrollments.
<input type="checkbox"/>	5. Replacement, renovation or modernization of school facility systems, such as roofs, windows, boilers, heating and ventilation systems, to increase energy conservation and decrease energy related costs in a school facility.
<input type="checkbox"/>	6. Short term enrollment growth.
<input type="checkbox"/>	7. Replacement of or addition to obsolete buildings in order to provide for a full range of programs consistent with state and approved local requirements.
<input type="checkbox"/>	8. Transition from court-ordered and approved racial balance school districts to walk-to, so-called, or other school districts.

SOI Vote Requirement

☐ I acknowledge that I have reviewed the MSBA's vote requirements for submitting an SOI which are set forth in the Vote Tab of this SOI. I understand that the MSBA requires votes from specific parties/governing bodies, in a specific format using the language provided by the MSBA. Further, I understand that the MSBA requires certified and signed vote documentation to be submitted with the SOI. I acknowledge that my SOI will not be considered complete and, therefore, will not be reviewed by the MSBA unless the required accompanying vote documentation is submitted to the satisfaction of the MSBA.


Priorities

The SOI Main page displays the district name and school name followed by a list of the statutory priorities set forth in M.G.L. c. 70B, § 8. Priorities to be included in the SOI must be indicated by selecting the checkboxes associated with each priority. Select all priorities that you believe apply to the school. Note that selecting Priority 1 will require that the district produce a report from an

independent source that is not under the control of the school district or the city or town stating that the facility is structurally unsound or jeopardizes the health and safety of the students.

SOI Vote Requirement


You must acknowledge that you have reviewed the vote requirements that are displayed in the vote tab in the system application.


Potential Project Scope:  --Please select--

Each district must prioritize one State of the Statements of Interest that the district has submitted or refreshed, including any SOIs that prioritized SOI on file with the MSBA. At no time shall a district has more than one **Potential New School** **Accelerated Repair** **Renovation/ Addition** **Repair Project**

Is this SOI the District Priority SOI? ☐ YES ☐ NO

Is this part of a larger facilities plan? ☐ YES ☐ NO
If "YES", please provide the following:

Facilities Plan Date: 

Planning Firm: 

Please provide an overview of the plan including as much detail as necessary to describe the plan, its goals, and how the school facility that is the subject of this SOI fits into that plan (maximum of 5000 characters).

Please provide the current student to teacher ratios at the school facility that is the subject of this SOI students per teacher

Please provide the originally planned student to teacher ratios at the school facility that is the subject of this SOI students per teacher

Does the District have a Master Educational Plan that includes facility goals for this building and all school buildings in District? ☐ YES ☐ NO

Is there overcrowding at the school facility? ☐ YES ☐ NO
If "YES", please describe in detail, including specific examples of the overcrowding (maximum of 5000 characters).

Has the district had any recent teacher layoffs or reductions? ☐ YES ☐ NO

Scope

Districts must identify whether the potential project scope for this SOI would be a **Core Project**: **Potential New School, Renovation/Addition or Repair Project** or an **Accelerated Repair Project** by selecting the appropriate project scope from the dropdown list.

The **Accelerated Repair Program** is primarily for the repair and/or replacement of windows, roofs, and/or boilers in an otherwise structurally sound facility. The deadline for Accelerated Repair Program SOIs is Friday, February 13, 2015.

The **Core Program** is primarily for projects beyond the scope of the Accelerated Repair Program, including extensive repairs, renovations, addition/renovations, and new school construction. The deadline for Core Program SOIs is Friday, April 10, 2015.

Identify the District's Priority SOI

Districts must identify one priority SOI among all SOIs transmitted by the district. If the current SOI is that priority, indicate this by selecting the "YES" radio button. If not, select the "NO" radio button and then select the district priority SOI School from the dropdown list. When a district has already submitted their priority SOI, the school associated with the priority will appear in the dropdown list with an asterisk (*).

Remaining Questions in the SOI Main tab

The District must answer the remaining question in the tab as displayed in the caption above. The application ensures that depending on your responses additional detail requirements must be answered as well.

General Description

The "General Description" tab is where the city, town, or regional school district should provide detailed information about the site and building. All fields are required.

School Details	New SOI
SOI Main	General Description
Priorities	Vote
Submit SOI	

BRIEF BUILDING HISTORY: Please provide a detailed description of when the original building was built, and the date(s) and project scopes(s) of any additions and renovations (maximum of 5000 characters).

TOTAL BUILDING SQUARE FOOTAGE: Please provide the original building square footage PLUS the square footage of any additions.

SITE DESCRIPTION: Please provide a detailed description of the current site and any known existing conditions that would impact a potential project at the site. Please note whether there are any other buildings, public or private, that share this current site with the school facility. What is the use(s) of this building(s)? (maximum of 5000 characters).

ADDRESS OF FACILITY: Please type address, including number, street name and city/town, if available, or describe the location of the site. (Maximum of 300 characters)

BUILDING ENVELOPE: Please provide a detailed description of the building envelope, types of construction materials used, and any known problems or existing conditions (maximum of 5000 characters).

Please remember to SAVE your data! You must fill in every field in order to save.

Priorities

The “Priorities” tab provides up to eight sub-tabs, numbered 1 through 8. Each of these tabs is associated with the number assigned to one of the statutory priorities that were selected on the SOI Main tab. Detailed information related to each of the selected priorities will be entered via these tabs.

If a priority was selected on the SOI Main tab, the associated priority tab will be displayed and activated (as shown by the checkmark in the box associated with Priority 2 in the following diagram). If a desired tab is not displayed, return to the SOI Main tab and select the desired priority by checking the appropriate box.

Click on the number of each priority to edit its associated questions. Specific guidance is provided with each priority.

School Details		New SOI	
SOI Main	General Description	Priorities	Vote
Submit SOI			

Priority 2

☒ Elimination of existing severe overcrowding.

Guidance for Priority 2

Any district that chooses to select Priorities 2, 4, or 6 will participate in enrollment discussions with the MSBA prior to being invited into the Capital Pipeline. Specifically, much of the enrollment projection collaboration now occurs when the district is invited into the MSBA's Eligibility Period.

The MSBA has published in its regulations and guidelines space standards for new schools. These space standards may not necessarily be applicable to reconstruction, renovation, or repair projects and should not be used for assessing safety standards or educational adequacy of existing facilities that were constructed in accordance with the standards and guidelines that prevailed at the time of construction. **Districts should not check Priorities 2, 4, or 6 for overcrowding if the basis for their selection is solely a comparison of their current educational space versus the MSBA's space standards for new facilities.**

* The determination of whether something qualifies as a Priority 2 rests solely with the MSBA, and the MSBA shall not be bound by the opinions or judgments of the district.

In the example above, the district has selected priorities 1 and 2. If you only select one priority, only that number will be displayed in the sub-tabs.

Every priority sub-tab follows the same layout shown above. General guidance is provided. For each priority that has been selected on the SOI Main tab for submission, the associated sub-tab will be available for edit.

There are three main questions that need to be completed before saving the priority:

- Question 1 - a detailed description of the district's perceived problem and how it fits within the priority.
- Question 2 - a detailed description of mitigation steps taken by the district to address the problem identified.
- Question 3 - the impact of the perceived problem on the district's educational program should be addressed using specific examples of how the perceived problem limits the district's ability to deliver its educational program.

A limited set of formatting controls are provided for the user's convenience. Select the "+" located in the lower, right-hand corner of the answer to expand the size of the available window and, after expanding it, select the "-" to return it to its original size.

Priorities 1 through 6 include additional questions following the three main questions. For Priority 3, the questions are on the top of the page. Responses are required for all questions.

Please remember to SAVE your data! You must fill in every field in order to save.

Vote

Before transmitting a Statement of Interest to the MSBA, certain local votes must be taken authorizing the Superintendent to submit the Statement of Interest.

The text of the required votes is displayed in the SOI System Vote tab and on the MSBA's website at http://www.massschoolbuildings.org/building/prerequisites/FY_2015_SOI.

School Details	New SOI
SOI Main	General Description
Priorities	Vote
Submit SOI	

REQUIRED VOTES

If a City or Town, a vote in the following form is required from both the City Council/Board of Aldermen **OR** the Board of Selectmen/equivalent governing body **AND** the School Committee.

If a regional school district, a vote in the following form is required from the Regional School Committee only.

FORM OF VOTE

Please use the text below to prepare your City's, Town's or District's required vote(s).

Click [here](#) to access the Form of Vote in word format.

Resolved: Having convened in an open meeting on _____, prior to the closing date, the __[City Council/Board of Aldermen, Board of Selectmen/Equivalent Governing Body / School Committee]__ of __[City/Town]__, in accordance with its charter, by-laws, and ordinances, has voted to authorize the Superintendent to submit to the Massachusetts School Building Authority the Statement of Interest Form dated _____ for the __[Name of School]__ located at __[Address]__ which describes and explains the following deficiencies and the priority category(s) for which an application may be submitted to the Massachusetts School Building Authority in the future _____[Insert a description of the priority(s) checked off on the Statement of Interest Form and a brief description of the deficiency described therein for each priority]_____

_____; and hereby further specifically acknowledges that by submitting this Statement of Interest Form, the Massachusetts School Building Authority in no way guarantees the acceptance or the approval of an application, the awarding of a grant or any other funding commitment from the Massachusetts School Building Authority, or commits the City/Town/Regional School District to filing an application for funding with the Massachusetts School Building Authority.

DOCUMENTATION OF VOTE

Documentation of each vote must be submitted as follows:

For the vote of the City Council/Board of Aldermen or Board of Selectmen/equivalent governing body, a copy of the text of the vote must be submitted with a certification of the City/Town Clerk that the vote was duly recorded and the date of the vote must be provided.

For the vote of the School Committee, Minutes of the School Committee meeting at which the vote was taken must be submitted with the original signature of the Committee Chairperson.

Submit SOI

When you have finished entering all of your information on the previous tabs you can come to the Submit SOI tab to submit your data to the MSBA.

School Details	New SOI			
SOI Main	General Description	Priorities	Vote	Submit SOI
District:	Amesbury			
School:	Any School			
Contact:	John Doe 1000 Every Street Anywhere, MA 12345 (617)555-1000			
Checked Priority				
1.Replacement or renovation of a building which is structurally unsound or otherwise in a condition seriously jeopardizing the health and safety of school children, where no alternative exists.				
2.Elimination of existing severe overcrowding.				
Checklist				
Before submitting a Statement of Interest to the Massachusetts School Building Authority, PLEASE COMPLETE THIS CHECKLIST, CONFIRMING EACH OF THE FOLLOWING:				
<input type="checkbox"/> This Statement of Interest (SOI) is for one existing school in the district.				
<input type="checkbox"/> After submitting this Statement of Interest electronically, we hereby agree to sign the required Certifications and submit one (1), signed hard copy of the Statement of Interest to the MSBA with all of the required documentation as described under the "Vote" tab. The certifications and signed SOI must be received by the MSBA on or before the deadline for submission of new SOIs. (Note: once you select the "Submit" button, a pdf version of the Statement of Interest will be generated for you to print, sign and submit).				
<input type="checkbox"/> The School Committee has voted, using the specific language found under the "Vote" tab above, to authorize the submission of this Statement of Interest for this specific school and for the priorities that have been identified.				
<input type="checkbox"/> The City Council/Board of Aldermen or the Board of Selectmen/equivalent governing body has voted, using the specific language found under the "Vote" tab above, to authorize the submission of this Statement of Interest.				
Click on the "Vote" tab above for specific guidelines regarding the Form of Vote as it applies to cities, towns and regional school districts.				
<input type="checkbox"/> The City/Town Clerk has certified a copy of the vote of the City Council/Board of Aldermen or Board of Selectmen/equivalent governing body, and we hereby agree to submit a copy of the full text of the certified vote to the MSBA. This certified text of the vote must be received by MSBA on or before the deadline for submission of new SOIs.				
<input type="checkbox"/> The minutes of the meeting at which the school committee voted to authorize the Superintendent to submit this Statement of Interest reflect the vote, with specific references to the school and the priorities for which the Statement of Interest is being submitted, and we hereby agree to promptly submit a copy of these approved school committee minutes, signed by the Chairperson of the School Committee, to the MSBA. This set of minutes must be received by MSBA on or before the deadline for submission of new SOIs.				
<input type="checkbox"/> The City, Town or Regional School District hereby acknowledges that the Statement of Interest submission will not be considered complete until the MSBA receives all of the required vote documentation and certification signatures in a format acceptable to the MSBA.				
<input type="checkbox"/> The City, Town or Regional School District hereby acknowledges and agrees that this Statement of Interest is NOT an application for funding and submission of this Statement of Interest in no way commits the MSBA to accept an application, approve an application, provide a grant or any other type of funding, or places any other obligation or requirement upon the MSBA.				
NOTE. Please direct any question(s) that you might have about the Statement of Interest in general or about this checklist in particular to Brian McLaughlin at the MSBA (Brian.McLaughlin@MassSchoolBuildings.org or 617.720.4466).				
All submissions should be mailed to: Massachusetts School Building Authority 40 Broad Street, Suite 500 Boston, MA 02109 Attn: Statement of Interest				

Submission Note

Before submitting your SOI to the MSBA you must have answered the questions on the Closed Schools tab on the District level. See the Closed Schools section of this guide for assistance.

The Checklist provides a final verification that all required conditions for transmission of the Statement of Interest to the MSBA have been satisfied by the city, town, or regional school district. Each item must be checked before the Statement of Interest may be transmitted. An optional field for any additional comments is also provided.

Once transmitted, a Statement of Interest may not be modified.

Select "OK," to confirm that all information is correct and to complete the transmit procedure. Select "Cancel," to modify the SOI prior to transmission.

It may take a few moments to process your SOI after you have pressed "OK." A screen will appear saying that your SOI was successfully transmitted once all data has been received.

Printing your SOI


Click on the “Download Draft SOI” button on the SOI Main page to generate a preview of the SOI at any time before transmitting the SOI. The SOI may only be previewed from the SOI Main tab.

After you have submitted your SOI to the MSBA you are required to print and mail a signed original along with the required documentation that is listed in the Introduction section of this guide.

There are two ways for you to print your SOI after you have submitted.

- 1) You can print immediately after submission by clicking on the “Download SOI (PDF)” button. That will download a document to your computer that you can then open and print.
- 2) You can go to the “SOI Main” page of the SOI you submitted and click on the “Download the Submitted SOI (pdf)” button found at the bottom of that page.

Your new SOI will begin with 2015 and should be visible beneath the school name, as 2010 and 2012 are visible in the following image:



If it is not visible, you may have to reload the page. You can click on the “Return to SOI Main” button on the submission confirmation screen. You can also click the reload or refresh button in your browser.

Internet Explorer: 

Firefox: 

Chrome: 

Your submitted SOI will now appear underneath the name of the school with which it is associated.

Any question please contact Diane Sullivan (Diane.Sullivan@MassSchoolBuildings.org) at 617.720.4466.

4: Other Required Information

As a part of the SOI submittal process the district will be required to supply additional information.

- **Every district** must provide the names of three authorized SOI signatories before submitting their Closed Schools information and their Statement of Interest.
- **Every district** must submit the Closed Schools Information before submitting a Statement of Interest.
- If the district is filing a Statement of Interest that is based on Priority 1, the district will have to produce a report from an independent source that is not under the control of the school district or the city or town stating that the facility is structurally unsound or jeopardizes the health and safety of the students. (See additional information in the Priority 1 tab.)
- If the district is filing a Statement of Interest that is based on Priority 3, the MSBA requires the full accreditation report(s) and any supporting correspondence between the District and the accrediting entity.

Signatories

Every district is required to fill out the Signatories page prior to submitting their SOI. Please provide names for the three required signatories and the title of the Local Chief Executive Officer, all of which will appear on the SOI Certification forms and the Closed Schools Information form.

Note: You can choose the exact title of the Local Chief Executive Officer by using the dropdown for titles or type in the title if you cannot find the title in the list provided. **This is not an electronic signature. You must still sign the the two SOI Certifications and the Closed Schools Information form that you send to the MSBA.**

Signatories	Closed Schools	SOI Summary																												
Certification <p>The names provided below will appear as the signatories on the two required Statement of Interest Certification forms and on the Closed School form, all of which are required to be signed by the authorized signatories and submitted to the MSBA with a hard copy of the Statement of Interest. The MSBA will not consider a Statement of Interest submission complete until all three forms have been received with the required signatures. The definition of Local Chief Executive Officer as follows:</p> <p>Local Chief Executive Officer: In a city or town with a manager form of government, the manager of the municipality; in other cities, the mayor; and in other towns, the board of selectmen unless, in a city or town, some other municipal office is designated to the chief executive office under the provisions of a local charter. Please note, in districts where the Superintendent is also the Local Chief Executive Officer, it is required for the same person to sign the Statement of Interest Certifications twice. Please do not leave any signature lines blank.</p>																														
SOI Year: 2014 ▼																														
<table border="1"> <thead> <tr> <th>Name</th> <th>Sample First</th> <th>Sample Last</th> <th>Sample First</th> <th>Sample Last</th> <th>Sample First</th> <th>Sample Last</th> </tr> </thead> <tbody> <tr> <td>Local Chief Executive Officer</td> <td></td> <td></td> <td></td> <td></td> <td></td> <td></td> </tr> <tr> <td>School Committee Chair</td> <td></td> <td></td> <td></td> <td></td> <td></td> <td></td> </tr> <tr> <td>Superintendent of Schools</td> <td></td> <td></td> <td></td> <td></td> <td></td> <td></td> </tr> </tbody> </table>			Name	Sample First	Sample Last	Sample First	Sample Last	Sample First	Sample Last	Local Chief Executive Officer							School Committee Chair							Superintendent of Schools						
Name	Sample First	Sample Last	Sample First	Sample Last	Sample First	Sample Last																								
Local Chief Executive Officer																														
School Committee Chair																														
Superintendent of Schools																														
<table border="1"> <thead> <tr> <th>Title</th> </tr> </thead> <tbody> <tr> <td>Mayor ▼</td> </tr> <tr> <td>or</td> </tr> <tr> <td></td> </tr> </tbody> </table>			Title	Mayor ▼	or																									
Title																														
Mayor ▼																														
or																														
<input type="button" value="Save"/>																														

Closed Schools

Only one Closed Schools Statement is required per district, regardless of how many SOIs are being submitted.

To access the Closed Schools Statement, click on your district in the Statement of Interest system.

Signatories

Closed Schools

SOI Summary

SOI Year: 2014

Based on your answers to the questions below that were completed at your school-level SOI, you are required to add a record for each school that has been closed, or will be closed, under the appropriate question and answer all applicable sub-questions on each school.

Question 1: Has the district sold, closed, or otherwise removed from service a school in the last 10 years? : ☒ Yes ☐ No

No School record added yet.

Add Record for Closed School (Question 1)

Question 2: Does the district have any plans to sell, close, or otherwise remove from service a school in the next 10 years? : ☒ Yes ☐ No

No School record added yet.

Add Record for Anticipated School Closure (Question 2)

Preview Draft PDF

As you can see from the screenshot above, the Closed Schools tab is district level information.

Clicking on the Closed Schools tab will display two questions about school closings. For each of the two questions – whether the district has closed schools or intends to close schools – the MSBA has requested additional detail on each school affected. By clicking on the “Add Record” buttons, you will have the opportunity to provide an explanation that will help the MSBA understand the reasons for your district’s decision to close one or more schools.

The finished Closed Schools statement may contain details for multiple schools. For example, if your district has closed two schools and intends to close a third, you will have two entries under the first question and one under the second question. Adding records for either question will bring you to similar pages on which you can provide details.

There are several follow up questions, some of which are open ended. They are all intended to provide information on the school’s history and the district’s reasoning for closing the school. Information requested on a school the district has closed or intends to close includes the name and address of the school, the grades the school served when open, the reason for closing the school, and details on relocation and state grant money.

Please remember to SAVE your data! You must fill in every field in order to save.

Signatories Closed Schools SOI Summary

SOI Year: 2014 ▼

Based on your answers to the questions below that were completed at your school-level SOI, you are required to add a record for each school that has been closed, or will be closed, under the appropriate question and answer all applicable sub-questions on each school.

Question 1: Has the district sold, closed, or otherwise removed from service a school in the last 10 years? : ☒ Yes ☐ No

School Name	School Status	Closed School Date	Originally Opened Date		
Sample School	Sold	2010	1989	Edit	Delete

Add Record for Closed School (Question 1)

Question 2: Does the district have any plans to sell, close, or otherwise remove from service a school in the next 10 years?: ☐ Yes ☒ No

No School record added yet.

Add Record for Anticipated School Closure (Question 2)

Submission

Submit Closed Schools Information

Preview Draft PDF

Once you have completed all of the required Closed Schools Information, the Submit Closed Schools Information button will be enabled on the Summary page. This page also allows the opportunity to provide a submission note and a button that enables you to preview the Draft PDF that you will see upon submission.

To transmit your information to the MSBA, press the “Submit Closed Schools Information” button.

Upon submission of the district-level Closed Schools Information, you will be able to submit any SOIs that are otherwise complete.

Signatories Closed Schools SOI Summary

SOI Year: 2014 ▼

Based on your answers to the questions below that were completed at your school-level SOI, you are required to add a record for each school that has been closed, or will be closed, under the appropriate question and answer all applicable sub-questions on each school.

Question 1: Has the district sold, closed, or otherwise removed from service a school in the last 10 years? : ☒ Yes ☐ No

School Name	School Status	Closed School Date	Originally Opened Date		
Sample School	Sold	2010	1989	Edit	Delete

Add Record for Closed School (Question 1)

Question 2: Does the district have any plans to sell, close, or otherwise remove from service a school in the next 10 years?: ☐ Yes ☒ No

No School record added yet.

Download Submitted PDF

You must include a signed original of the Closed Schools Information with your mailed SOI.

Look for the “Downloaded Submitted PDF” button after you have submitted your information.

5: Pre-Populating a New SOI with Previously Submitted Data

To assist districts with **re-filing a previously submitted SOI**, the MSBA can recall data that was provided in previous SOI submissions for a school facility and pre-populate a new SOI with that data. The district can then edit the information and update the SOI prior to submitting it for consideration in 2015. To request that the MSBA pre-populate a 2015 SOI template with data that was previously provided, please complete the necessary information on the MSBA Pre – Population Form, which is available on the MSBA's website:

<http://www.massschoolbuildings.org/guidelines/guides>

The form does not require a username or password to access.